Alexander Wiegand SE & Co. KG Test Report P-30



Accuracy*(10 ... 60 °C): 0.1 %

Pressure range: 0 ... 1 bar rel.

Signal: 0 ... 10 V

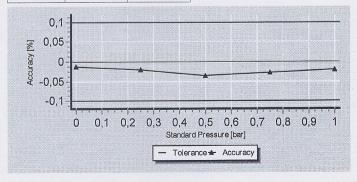
ProductNo. (P#): 38341505

Serial No. (S#): 2252914

Results

Standard	Accurac	y *
bar	V	%
0.000	-0.001	-0.012
0.250	2.498	-0.021
0.500	4.996	-0.035
0.750	7.497	-0.028
1.000	9.998	-0.021

 Including non-linearity, hysteresis, zero point and full scale error (corresponds to error of measuremer per IEC 61298-2).



Date:

04.08.2015

tested by

12


www.wika.com

SOUTH AFRICAN NATIONAL ACCREDITATION SYSTEM









CALIBRATION LABORATORY FOR PRESSURE MEASUREMENT



Certificate Number

A 9914 SANAS 246

Certificate of Calibration

Calibration of a

Transmitter

Manufacturer

WIKA INSTRUMENTS

Type Range

P-30 0 ... 1 bar

Serial number

2252914

Tag number

Customer

University Of Pretoria

Roper Street

Room 3/57, Admin. Building

Pretoria

South Africa

Order No.

0000327065

Number of pages of the certificate

Date of calibration

14/08/2015

Recalibration Date As Per Customer August 2016

This calibration certificate documents the traceability to national standards and international standards, which realise the units of measurement according to the International System of Units (SI).

The South African National Accreditation System (SANAS) is a member of the International Laboratory Accreditation Committee (ILAC) for the Mutual Recognition Agreement. This arrangement allows for the mutual recognition of technical test and calibration data by the member's accreditation bodies worldwide. For more information on the MRA please consult www.ilac.org

The values in this certificate are correct at the time of calibration/certification. Subsequently the accuracy will depend on such factors as operating temperature, the care exercised in handling, frequency of use and its use under conditions other than specified by the manufacturer and/or conditions of calibration/certification. Recertification should be performed after a period that has been chosen by the user to ensure that the equipment's accuracy remains within the desired limits. The user is obliged to have the object recalibrated at these intervals.

The reported results are only valid for the object calibrated. Legal liability shall be limited to the cost of recalibration and or certification, but the applicant indemnifies WIKA INSTRUMENTS against any consequential or other loss.

This calibration certificate may not be reproduced other than in full except with the permission of the issuing laboratory. Calibration certificates without Technical Signatory's signature and seal are not valid.

Seai H AFR SANAS

Date of Issue

SANAS Authorised Technical Signatory

Calibrated by Calibration Technician

14/08/2015

Wellcome P

Mashiloane /

WKA-Instruments/Phy, Ltd. Chilvers St., Denver, 2094 Johannesburg, South Africa PO Box 75225, Gardenview, 2047

Tel.: (011) 621 0000 Fax: (011) 621 0059 email: sales@wika.co.za









page 2 of 4:

Date of calibration 14/08/2015

Certificate No.

A 9914 SANAS 246

Specification of device under test (DUT)

Pressure range 0 ... 1 bar
Method of measurement Gauge pressure
Accuracy 0.1 % (of span)
Scale division 0.001 V
Output signal 0 ... 10 V

Used auxillary instruments

Digital-Voltmeter Keithley 2000 S# 0972922 Shunt (250 Ohm) -

Environmental conditions

Ambient Temperature in °C 20.8 +/- 1.6 Ambiemt pressure in mbar 838 +/- 0.59 Humidity %RH 29 +/- 5.7

Place/ Location of calibration

WIKA Laboratory Johannesburg

Reference Standard and test conditions

Working Standard (WS) 01783427DKD15-01
- Name CPC 8000 S# Z80043C
- Range -1 ... 1 bar

- Accuracy 0.0063 % referred to span

Pressure media Dry air

Reference height Connection of obj.

Position during calibration Vertical

Extensions

Calibration process

Method Pressure-setting according to Reference

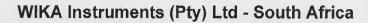
Cycle

Work instruction LW-007 r6 & LW-012 r5

For calibration the following norm is used:

 DKD-R 6-1 Guideline for calibration of pressure gauges by German Calibration Service "Deutscher Kalibrier Dienst" (DKD) Edition 01/2003











page 3 of 4:

Date of calibration

14/08/2015

Certificate No.

A 9914 SANAS 246

Results

p _e WS bar	calculated DUT bar		
	M 1	M 2	М3
0.0000	0.0002	0.0002	0.0001
0.2000	0.2001	0.2002	0.2001
0.4000	0.4001	0.4002	0.4002
0.6000	0.6002	0.6002	0.6002
0.8000	0.8002	0.8002	0.8002
1.0000	1.0003	1.0003	1.0003

Evaluation

p _e WS	Mean- value	Deviation	Repeat- abillity b	Hysteresis	Uncertainty
bar	bar	bar	bar	bar	bar
0.0000	0.0000	0.0000	0.0000	0.0000	0.0001
0.2000	0.2000	0.0000	0.0000	0.0000	0.0001
0.4000	0.4000	0.0000	0.0001	0.0000	0.0001
0.6000	0.6000	0.0000	0.0000	0.0000	0.0001
0.8000	0.8000	0.0000	0.0001	0.0000	0.0001
1.0000	1.0001	0.0001	0.0000	0.0000	0.0001

The deviation must be subtracted algebraically from the device under test (DUT) reading to obtain the correct value.

M1/M3 INDICATES RISING PRESSURE, M2/M4 INDICATES FALLING PRESSURE.

To convert in official-unit -kPa- use multiplier :100 kPa/bar

NOTE: All readings entered on computer directly.

WIKA Instruments (Pty) Ltd. Chilvers St., Denver, 2094

Johannesburg, South Africa PO Box 75225, Gardenview, 2047 Tel.: (011) 621 0000 Fax: (011) 621 0059 email: sales@wika.co.za









page 4 of 4:

Date of calibration

14/08/2015

Certificate No.

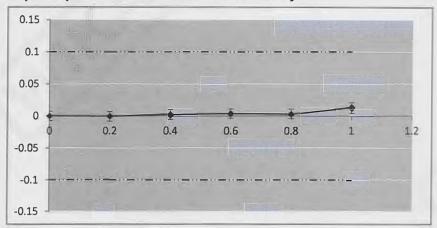
A 9914 SANAS 246

Uncertainty

The reported expanded uncertainty of measurement is valid after a correction of the reading value with the systematical deviation (see table "evaluation").

The reported expanded uncertainty of measurement is stated as the standard uncertainty of measurement multiplied by the coverage factor k=2, which for a normal distribution corresponds to a coverage probability of 95,45%, the uncertainty of measurement has been estimated in accordance with the principles defined in the GUM, 'Guide to Uncertainty of Measurement, ISO, Geneva, 1993'.

Graphic representation of the relative uncertainty



Legend	
X-axis	P _e in bar
Y-axis	rel. uncertainty in %

Accuracy of instrument

+/- 0.0002 bar = +/- 0.02 % referred to span

Label


The calibration object is labelled, which shows the number of this calibration certificate, serial/tag number and the date of calibration.

END OF CERTIFICATE.

The South African National Accreditation System (SANAS) is a member of the International Laboratory Accreditation Committee (ILAC) for the Mutual Recognition Agreement. This arrangement allows for the mutual recognition of technical test and calibration data by the member's accreditation bodies worldwide. For more information on the MRA please consult www.ilac.org

SANAS NAS 246 SS

Tel.: (011) 621 0000 Fax: (011) 621 0059 email: sales@wika.co.za









ATTACHMENT 1 of 1 for certificate:

A 9914

Date of calibration

14/08/2015

Certificate No.

A 9914 SANAS 246

Listing of meassured pressure-signals

pe bar	Output signal of transmitter V			
0.00	0.0015	0.0015	0.0014	
0.20	2.0014	2.0015	2.0014	
0.40	4.0015	4.0019	4.0019	
0.60	6.0017	6.0020	6.0019	
0.80	8.0016	8.0017	8.0021	
1.00	10.0028	10.0027	10.0029	

0.1 bar / V 0 bar

